





CHANGING THE PERSPECTIVE OF PLYWOOD

shadowclad*

Proudly manufactured by Carter Holt
Harvey® and made from sustainable radiata
pine, Shadowclad® is ideal for residential and
commercial projects.

Natural

Natural TEXTLIPE Ultra GROOVE

Ultra TEXTURE

FLASHING

Living or working in a well-designed building can change the way we think and feel; it inspires us, uplifts us, and brings us together in new ways.

Reliable and sustainable, plywood has been the backbone of many loved buildings and spaces across New Zealand for decades.

Shadowclad® provides architects and designers a reliable and sustainable product that complements great design and a myriad of aesthetic finishes.






Warren Clarke, Nook Architecture and Design Builders Taupo

LOCATIONTaupo - New Zealand

ARCHITECT

PRODUCT

Shadowclad® Ultra Groove and Shadowclad Flashings







ARCHITECTJohn Little - Design Consultant

LOCATIONTauranga - New Zealand

PRODUCTShadowclad® Ultra Texture





ARCHITECT
Custom Kit **LOCATION**Various - New Zealand











LOCATIONOmaha Beach House,
New Zealand

PRODUCTShadowclad® Texture and Shadowclad Flashings





LOCATIONAuckland - New Zealand

PRODUCTShadowclad® Ultra Texture




ARCHITECT
Jalcon Homes **LOCATION**Auckland - New Zealand

PRODUCTShadowclad® Natural Texture and Shadowclad Flashings







ARCHITECTCanopi Homes

LOCATIONCanopi Valley - Melbourne

PRODUCTShadowclad® Natural Groove





ARCHITECTJalcon Homes/A V Jennings

Hobsonville - New Zealand

PRODUCTShadowclad® Natural Groove





NEW

SHADOWCLAD® SPECIFICATION & INSTALLATION GUIDE FOR MIXED CLADDING IN CAVITY CONSTRUCTION AND **SUPPORTING** T-FLASHING.







Shadowclad® Ultra combines the look and versatility of traditional Shadowclad Natural panels with the time and cost saving benefits of a factory applied exterior grade performance coating suitable for use with most paint and film-forming stain systems.

Using a unique powder coating process on the panel face and edges means Shadowclad Ultra panels can be immediately top coated on site, eliminating (in most cases) the need for wet primers.





FLASHINGS RANGE

The purpose-designed Shadowclad flashings range complements and works together with Shadowclad plywood panels to form a primary line of defence against the elements.

Shadowclad flashings are available in extruded aluminium; featuring either an 'Anodised' finish for immediate installation or a 'Mill' finish for powder coating, and folded stainless steel suitable for sea spray exposure zone (refer to the current Shadowclad Specification & Installation Guide for more information.)




EXTERNAL BOX ANGLE*




EXTERNAL LARGE BOX ANGLE*



INTERNAL 90°ANGLE*



INTERNAL 'W' ANGLE*



LARGE INTERNAL 'W' ANGLE*



HORIZONTAL 'Z'*

FULL RANGE OF FLASHINGS


To view the full range of Shadowclad $^{\!0}$ flashings available, visit www.shadowclad.co.nz











CHANGING THE PERSPECTIVE OF PLYWOOD.

Freephone: 0800 326 759 www.shadowclad.co.nz

